

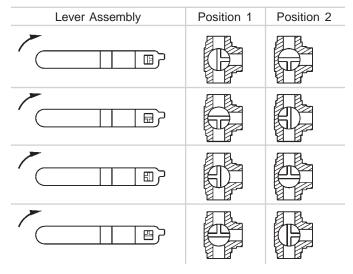
## **3-Way Diverting Ball Valves**

T Flow Pattern



- Rated to 400 PSI WOG; 100 PSI saturated steam
- Brass body
- Blow-out proof stem
- Chrome plated brass ball
- PTFE seats, seals, and thrust washer
- · Adjustable stem packing
- Temperature range to 320°F
- Female NPT

| Size | Port     | Part #    | Price / Each |
|------|----------|-----------|--------------|
| 1/2" | standard | BBV50DTW  | \$111.40     |
| 3/4" | standard | BBV75DTW  | 115.90       |
| 1"   | standard | BBV100DTW | 188.50       |
| 1¼"  | standard | BBV125DTW | 276.25       |
| 1½"  | standard | BBV150DTW | 420.00       |
| 2"   | standard | BBV200DTW | 686.00       |



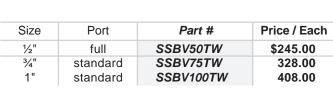
**Note:** 1/4 turn handle can be adjusted to any orientation. Notches on the valve stem reflect the three openings on the ball.

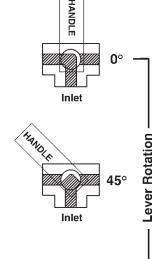
## **3-Way Diversion Ball Valves**

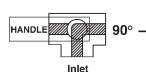
T Flow Pattern

| Size | Port     | Part #   | Price / Each |
|------|----------|----------|--------------|
| 1/2" | full     | BBV50TW  | \$51.80      |
| 3/4" | standard | BBV75TW  | 71.50        |
| 1"   | standard | BBV100TW | 94.70        |









- Can be used with gasoline and diesel fuel
- Rated to 400 PSI WOG
- Bronze body
- Blow-out proof stem
- Chromium-plated ball
- RPTFE seats and stuffing box ring
- Stainless steel handle and nut with vinyl sleeve
- Adjustable packing gland
- Female NPT
- Rated to 800 PSI WOG
- Stainless steel body and
- Blow-out proof stem
- RPTFE seats and stuffing box ring
- Stainless steel handle and nut with vinyl sleeve
- Adjustable packing gland
- Meets NACE MR-01-75
- Female NPT

430 DPL108

